Interior Lighting



# LED Panel

#### **Edge-Lit Series**

## WHY UPGRADE WITH EMIUM'S EDGE-LIT PANEL LIGHTS?

The newest series of our LED Back-Lit Panel Light.

The LED Edge-Lit Panel provides a fully luminous appearance across the face of the lens.

This provides a soft, glare-free solution that is visually comfortable within the space.

Units are fully power and CCT adjustable allowing customers to personalize their lighting.

#### **FEATURES**

- Edge-lit LED array with translucent diffuser provides uniform illumination
- Ultra-slim Aluminum Frame < 0.5"
- Minimize labor and recycling costs
- 0-10V dimming
- Emergency Battery option available
- Super slim design makes installation fast and simple
- Estimated 50,000-hour LED lifespan

#### **Recommended Use:**

- Commercial buildings
- Hotels
- Offices
- Supermarkets
- Healthcare Facilities

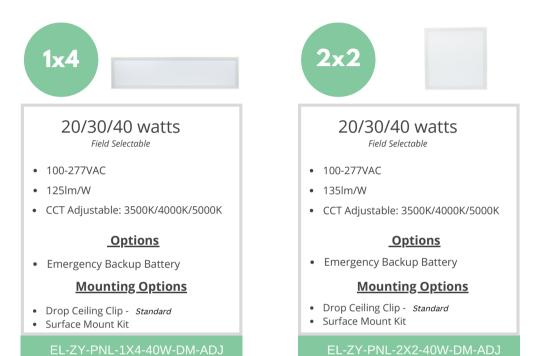
| info@emium.com | www.emium.com | 224.735.3435 |

### Interior Lighting

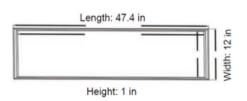


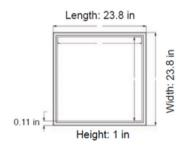


Edge-Lit Series



<u>Dimensions</u>







|info@emium.com| www.emium.com | 224.735.3435 |