


There is a Better Way

LED Canopy



WHY UPGRADE WITH EMIUM'S ROUND CANOPIES?

Emium's round canopy fixtures are commercial grade units that utilize high powered LEDs with efficient optical control.

Providing excellent uniformity is great for surface mount applications.

The versatile and functional features: energy-efficient LED system, rugged design, pendant or junction box mounting options.

FEATURES

- Reduces energy consumption and operating costs by 80% or more.
- Maintenance free operation lasts up to 20 times longer than conventional lighting
- IP66 Rating
- Estimated 50,000 hour LED lifespan.
- No UV, IR, or RF interference
- Environmentally friendly fully recyclable
- No mercury or other hazardous material

Recommended Use:

- Parking structures
- Storage areas
- Low-level security areas



LED Canopy

Round Series





30 watts

- 120-277V
- 133lm/W
- 5000K
- Dimmable

Housing

Die-Cast Aluminum

- White Standard
- Dark Bronze or Black Custom Order

Accessories

- Motion Sensor
- Emergency Backup Battery

EX: EL-MS-CPR-30W27V50KW





45 watts

- 120-277V
- 127lm/W
- 5000K
- Dimmable

Housing

- Die-Cast Aluminum

 White Standard
- Dark Bronze or Black Custom Order

<u>Accessories</u>

- Motion Sensor
- Emergency Backup Battery

EY. EL-MS-CDD-45W/27V/50KW





60 watts

- 120-277V
- 125lm/W
- 5000K
- Dimmable

Housing

Die-Cast Aluminum

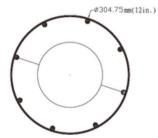
- White Standard
- Dark Bronze or Black Custom Order

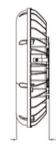
<u>Accessories</u>

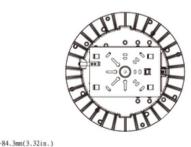
- Motion Sensor
- Emergency Backup Battery

EX: EL-MS-CPR-60W27V50KE

DIMENSION unit: inch/mm







Weight: 60W: 5.73lbs







